

A BRIEF REVIEW FOR POWER QUALITY PROBLEMS EVALUATION, RELIABILITY, CONCERNS AND VARIOUS MITIGATION Atul Kumar Dewangan¹, Dr. Mithlesh Singh²

¹PHD Scholar, Shri Rawatpura Sarkar University, Raipur ²HOD Shri Rawatpura Sarkar University Raipur, Chhattisgarh

_***____

Abstract - The issues of electricity quality and its reliability are the main drivers of our country's economy. The main objective of power system is to provide good quality of power supply to the consumers. The electrical energy used by the end users becomes comfort, loss reduction and affordable cost. This paper examines power quality problems and addresses this problem using various mitigation techniques in electrical power systems. This paper presents an overview of FACT devices such as DVRs, D-STATCOMs, and Auto-transformers in mitigating various power disturbances.

Key Words: Power Quality, FACTS Device, DVRs, Auto Transformer

1. INTRODUCTION

Reliability and quality are two important aspects of any electrical power supply system. Power Reliability means 24×7 availability of the power supply, which defines the adequacy of the electrical system at all levels from generation to transmission to distribution.

However, power quality refers to both the degree of drift or distortion in the pure supply waveform and the continuity of supply. Any significant variation in magnitude, frequency, waveform, or symmetry of line voltages is a potential power quality problem. Ideally, a waveform should be smooth and free from interference.

But even the best power systems fluctuate, and all electrical equipment is susceptible to damage from those fluctuations. When exceptional of the electricity provided is deficient, its outcomes in overall performance degradation and decreased existence expectancy of an equipment.

We can therefore understand poor power quality as any power problem that manifests itself in voltage, current or frequency deviations that lead to failures, increased power losses or device malfunctions and thus cause economic losses. Poor electricity exceptional also can bring about issues with electromagnetic compatibility and noise.

Because of in today's situation using energy is extra valuable to the consumer's satisfaction. Good quality electrical power has the characteristics are, it must have a continuity of service (not be interrupted), It must have a very low Harmonic content, It must have a very low variation in the voltage magnitude, It must have very low transient voltages and currents.

With the increasing demand for high-quality, reliable electrical power and the increasing number of electrical loads, it is imperative today to maintain the quality of electricity among both customers and utility companies.

The high-quality sinusoidal waveform is produced at power stations. The widespread applications of power electronic based nonlinear devices as well as, the occurrence of faults cause deviation from pure sinusoidal waveform [1]. Customers need constant sine wave shape, constant frequency and symmetrical voltage with a constant root mean square (rms) value to continue the production. To satisfy these demands, the disturbances must be eliminated from the system. The typical power quality disturbances are voltage sags, voltage swells, interruptions, phase shifts, harmonics and transients [2].

The wide usage of nonlinear loads, such as personal computers, variable speed drives, UPS systems, and the other electronic equipment produce harmonics which represent a major problem in industrial and commercial power systems. The current harmonics are widely spread in industrial systems. These harmonics interact with system impedances and lead to voltage harmonics which badly affect the sensitive loads.

Electronic equipment is very sensitive loads against harmonics because their control depends on either the peak value or the zero crossing of the supplied voltage, which are all influenced by the harmonic distortion. These problems are facing electricity customers and suppliers so; one of the major concerns in electricity industry is power quality.

The main objective if this paper is

- 1. To Study of the power quality issue, causes and its effect on power system network.
- 2. To investigate the techniques to mitigate techniques for power quality problems causes issues.
- 3. Comparative analysis the quality issue, causes, its effect and different mitigation techniques for each issue.
- 4. To study and analyze the behavior of FACT devices in reducing the power quality issue.

2. SURVEY ON THE CAUSES OF POWER QUALITY PROBLEMS

The charts in Fig. 1 display the effects of a survey performed through the Chhattisgarh state energy Power company wherein each application employees and clients have been polled approximately what reasons energy best problems [3]. The utilities and customer's views are regularly a good deal different. While each generally tend in charge approximately two-thirds of the activities on herbal phenomena (e.g., lightning), clients, a good deal extra often than software employees, suppose that the software is at fault.

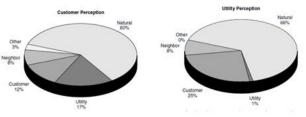


Fig -1: Survey on the causes of power quality problems

3. THE POWER QUALITY EVALUATION PROCEDURE



Figure 2 gives some general steps that are often required in a power quality check, as well as the key considerations that must be addressed at each step. This is the primary method of evaluating the problem or existing system that is being evaluated. When making measurements, it is important to record the effects of power quality variation at the same time so that problems can be linked to possible causes. Solutions need to be evaluated using a systems perspective, and both economics and technical limitations must be considered. Potential solutions are identified at all levels of the system, from utility supplies to end-use equipment being affected. Solutions that are not technically feasible are thrown away, and the remaining alternatives are compared on an economical basis. The optimal solution will depend on the type of problem, the number of end users to be affected and the possible solutions.

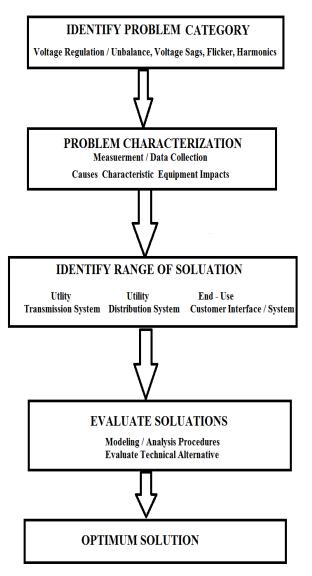


Fig – 2: Power Quality Evaluation Procedures

4. POWER QUALITY AND RELIABILITY

Power quality and reliability cost the industry large amounts due to mainly sags and short-term interruptions with distorted and unwanted voltage wave forms. The main concern for the consumers of electricity is the reliability of supply. Here we define the reliability as the continuity of supply. Power first class and reliability fee the enterprise massive quantities because of especially sags and short time period interruption with distorted and undesirable voltage wave forms. The most important challenges for the purchasers of power is the reliability of supply

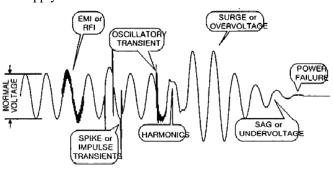


Fig - 3: Power Quality and Reliability

As shown in Fig.3, the problem of distribution lines is divided into two major categories. First group is power quality, second is power reliability. First group consists of harmonic distortions, impulses and swells. Second group consists of voltage sags and outages. Both the reliability and quality of supply are equally important. For example, a consumer that is connected to the same bus that supplies a large motor load may have to face a severe dip in his supply voltage every time the motor load is switched on. In some extreme cases even, we have to bear the black outs which is not acceptable to the consumers. There are also sensitive loads such as hospitals (life support, operation theatre, and patient database system), processing plants, air traffic control, financial institutions and numerous other data processing and service providers that require clean and uninterrupted power. In processing plants, a batch of product can be ruined by voltage dip of very short duration. Such customers are very wary of such dips since each dip can cost them a substantial amount of money. Even short dips are sufficient to cause contactors on motor drives to drop out.

As shown in Fig.3, the trouble of distribution strains is split into main categories.

First group is power quality, second is power reliability. Second group includes harmonic distortions, impulses and swells. Second group includes voltage sags and outages. Both the reliability and quality are similarly important.

For example, a client this is related to the identical bus that elements a massive motor load may also must face a extreme dip in his deliver voltage on every occasion the motor load is switched on.

few excessive instances even, In a we have to undergo the black outs which is not suitable to the consumers. There also are sensitive loads which include hospitals, processing plants, air traffic control, economic establishments and server different statistic processing and service vendors that require smooth and uninterrupted electricity. In processing plants, a batch of product may be ruined through voltage dip of very brief duration.



Such clients are very cautious of such dips due to the fact every dip can fee them a great quantity of money. Even brief dips are enough to motive contactors on motor drives to drop out.

Stoppage in a portion of process can destroy the conditions for quality control of product and require restarting of production. Thus, in this scenario in which consumers increasingly demand the quality power, the term power quality (PQ) attains increased significance.

An interruption in a part of some process can destroy the conditions for quality control of the product and require resumption of production. As consumers increasingly demand quality electricity, the term power quality (PQ) assumes importance.

Transmission lines are exposed to the forces of nature. Even though the strength is the exceptional trouble distribution aspect perturbation, transmission strains often have an effect on the exception of the strength supplied. It remains to be said that even though maximum troubles related to transmission structures arise due to forces of nature or due to the interconnection of strength structures, individual customers are responsible for an additional large fraction of the troubles of power distribution structures.

5. DEFINITION OF POWER QUALITY

Power Quality There are different definitions for power quality.

- According to Utility, power quality is reliability.
- According to load aspect, it is defined as the power supplied for satisfactory performance of all equipment i.e., all sensitive equipment. This depends upon the end user.
- According to end user point of view, it is defined as, "any power problem manifested in voltage, current, or frequency deviations that result in failure or mis operation of customer equipment"
- > The IEC/IEEE defines power quality as under: [4]

In IEEE dictionary, power quality is defined as "the concept of powering and grounding sensitive equipment in a matter that is suitable to the operation of that equipment". IEC (International Electro technical Commission) "The characteristics of the electricity at a given point on an electrical system, evaluated against a set of reference technical parameters."

Characteristics that affect power quality are voltage fluctuation, Harmonic distortion, voltage unbalance, flicker, supply interruptions, voltage sags, voltage swells and transients etc.

6. POWER QUALITY (PQ) PROBLEMS

Power quality is obtaining increasing attention by the utilities, as well as by both industrial and commercial electrical consumers [5]. Power quality can be defined as having a bus voltage that closely resembles a sinusoidal waveform of the required magnitude. The users demand higher power quality to use more sensitive loads, to automate processes and improve quality. Some basic criterions for power quality are constant (rms) value, constant frequency, symmetrical three-phases, pure sinusoidal wave shape and limited THD. These parameter values should be kept between certain limits determined by standards, if the power quality level is considered to be high. Power quality is acquiring growing interest via way of means of the utilities, in addition to via way of means of each commercial and industrial electric consumer [6]. Power quality may be described as having a bus voltage that carefully resembles a sinusoidal waveform of the desired magnitude.

The customers call for better power quality to apply grater touchy loads, to automate techniques and enhance fine. Some fundamental criterions for power quality are steady (rms) value, steady frequency, symmetrical three phases, natural sinusoidal wave form and constrained THD. These parameter values have to be saved among positive limits decided via way of means of standards, if the power quality stage is taken into consideration to be high.

The costly effects of power quality problems are most clearly seen in large industrial and commercial facilities when equipment or products suffer damage. Not only downtime cost for the affected equipment, but there are also repair and replacement time and costs.

In addition, loss of product means expensive rework, loss of productivity, and higher overhead costs. While most people think that power quality problems only affect sensitive electronic components, other aspects, in particular harmonic distortion, also affect normal loads such as motors, and transformers. The entire system, from transmission, to distribution, and utilization, is now subject to damage and destruction from various power quality phenomena.

The expensive outcomes of electricity quality trouble s are maximum really visible in big commercial and indust rial centers whilst device or merchandise go

through harm.

Not most effective downtime fee for the affected device, however these also are restored and alternative time and costs.

In addition, lack of product manner costly rework, lack of productivity and better overhead costs

While maximum humans assume that electricity fine troubles most effective have an effect no touchy electronic components, different aspects, especially harmonic distortion, additionally have an effect on regular masses including motors, and transformer.

The whole system, from transmission, to distribution, and utilization, is now situation to harm and destruction from numerous power quality phenomena.

7. POWER QUALITY CONCERNS

The interruption produces by primary sources of the power system. Some of affected sources are listed below. [7]

- 1. Staring of large rating of motors.
- 2. Sudden switching of (On/Off) loads
- 3. Types of non-linear loads: an exponential raise noticed in nonlinear load in power distribution network due to advances in power electronics technology. At domestic level we use to appliances like computers, television, compact fluorescent tube light, Electronics choke and at industrial level, we are using un interrupted power supply, Switch mode power supply, variable speed drives, these all are sort of nonlinear loads.
- 4. Furnace of arc, welding and lathe works
- 5. Electromagnetic interference with cables
- 6. Energy dissipated in huge of capacitor banks.



- 7. Equipment's of Information technology centers.
- 8. Mostly used power electronic devices
- 9. End consumer device end up extra touchy to power quality because of many microprocessors primally based totally controls
- 10. Complexity of industrial processes: the re-startup is very costly.
- 11. Large computer systems in many businesses facilities
- 12. Power electronics device used for boosting device stability, operation and efficiency. They are important supply of terrible PQ and are susceptible to terrible PQ as well.
- 13. Deregulation of the strength industry.
- 14. Complex interconnection of systems, which leads to greater extreme effects if anyone aspect fails.
- 15. Continuous development of high-performance equipment: Such equipment is more susceptible to power disturbances.

8. POWER QUALITY CATEGORIES

The quality of the power is very sensitive among the producers and consumers of power. The strongest impact of various types of loads, such as linear and non-linear operation. The most common power quality problems are shown in terms of definition, various effects and control actions in Table 1.

Table 1: Definition, Various Effects

		nition, Various Effects	
S. No	Indices	Novelette	Impact
01	Transient	Transients are sudden but significant deviations from normal voltage or current levels. Transients typically last from 200 millionths of a second to half a second.	Lightning transient produced steep fronted wave on transmission line. Travelling wave produced due to transient will shutter the insulations and week poles. Cause damage to windings of transformer and generator
02	Voltage dip or Sag	The nominal voltage is derated in the range of 10% to 90%, and the duration is 0.5 cycles to 1 minute.	Feeder faults, operate large rating of motors and connecting of heavy loads
03	Voltage swell	Increasing of nominal voltage range between 110 to 180% with the time duration of 0.5 cycle to few seconds.	Start/stop of heavy loads, badly dimensioned power sources, badly regulated transformers (mainly during off- peak hours).
04	Voltage spike	Quick deviation of nominal values of voltage in the order several µs to ms	Detachment of heavy loads, lightening and switching

07	X 7 1/		G :: 1: C		
05	Voltage	Distortion of	Switching of pulsating load and		
	flicker	voltage variations	1 0		
		in the range of 90	arc furnaces		
0.6	X7 1.	to 110%.	T · 1 1		
06	Voltage	A voltage variation	Large single-phase		
	unbalance	in a three-phase	loads (induction		
		system in which	furnaces, traction		
		the three voltage	loads), incorrect		
		magnitudes or the	distribution of all		
		phase-	single-phase loads		
		angle differences	by the three phases		
		between them are	of the system (this		
		not equal	may be also due to		
			a fault).		
07	Under-	Decreasing	Wrong operation of		
	voltage	nominal voltage	tapping transformers		
		value in order to			
		recovery of this			
		value to take long			
		period of time.			
08	Over-	Increasing nominal	Switching off larger		
	voltage	voltage value in	loads.		
		more than 110%			
		within a 1 minute.			
09	Interruptio	Destruction of	Insulation flashover,		
	ns	electrical supplies	lightning and		
		which classified in	striking of poles		
		short term			
		interruption			
		duration of few			
		milli seconds to 1			
		second.			
		Long term			
		interruption			
		duration of > 2 sec			
10	Frequency	The frequency	Generator fails,		
	variation	variations within	High demand and ,		
		the permissible	decrease in turbine		
		limits of ± 0.5 Hz	speed		
11	Harmonic	Non- sinusoidal	Failure of governor		
	distortion	waves of voltage or	operation, lathe		
		currents distortion	works and arc		
		due to high value	furnaces.		
		of frequency			

9. CLASSIFICATION OF POWER QUALITY MITIGATION TECHNIQUES

Power quality indices lead to losses in industries and utilities. In order to improve the energy quality, improving the function is crucial in order to remedy these problems. Completely removed but control within the prescribed limits. Some of the most common and recent trends in mitigation techniques followed by control measures are listed in Table 2



Table 2: Mitigation Techniques

S.	Name of	Features	Remarks
No.	Techniques		
01	CPS: Constant power supply	The supplying of power constantly generated, transmitted and distributed to requirement of loads	More reliable of the network. Minimize the losses in power network
02	Modern Power electronic devices:	Implement these devices prevents the supply to sensitive equipments. Improve the power factor of the load.	Maintain the constant voltage in terms of sag, swell and over voltages
03	UPS: Uninterruptible e power supply	UPS is major roles to continuous power supply to the load even the outages. The Supplies power from batteries, capacitors and super conducting coils	Mainly used for long interruption, sag, swell and flickering of supply.
04	DVR: Dynamic voltage restorer	Ability to control both real and reactive power in AC. Protect all type sources from the equipment's	Protect against Frequency variation, voltage sag and swell
05	Filters:	It is mainly used for detect the undesirable voltage values and frequencies. Two types of filters namely active and passive filters.	Combination of both capacitor and inductor to eliminate high harmonic frequency, noise and distortion of ac signals
06	Transformers	Transfer the electrical power from source to load. The types are star to star, delta to delta and zig-zag	Isolate the transformer under fault conditions. Reduce the harmonics from the load.
07	SVC: Static var compensator Two parts of SVC namely TSR-Thyristor switched reactor	The combination of capacitors and reactors which minimize the reactive power injection in the transmission lines.	Regulates the voltage flickering through heavy loads, Improve voltage regulation and efficiency

	TSC-Thyristor		of the
	switched		transmission
08	capacitor. UPFC-Unified	Used for real time	lines. Regulate the
08	Power Flow	control in AC	Regulate the 3-phase
	Controller	transmission	transmission
	Controller	system. The new	line
		power electronic	parameters of
		FACTS device	voltage,
		helps to progress	impedance
		the power flow in	and phase
		the transmission	angle.
		lines	_
09	Energy storage	New power	Regulated
	devices:	electronic	power in
		technology is	short period
		known as energy	of time,
		storage. Which is	Voltage sags
		stored the energy	and maintain the grid
		in short period of time .The power	the grid frequency.
		delivered in	nequency.
		disturbance of the	
		system get	
		restoration. The	
		most popular	
		devices are	
		flywheels, super	
		capacitors,	
		battery storage	
		systems (BES),capacitive	
		energy storage	
		system(CES) and	
		super conducting	
		magnetic storage	
		system(SMES).	
10	Soft computing	In recent days	-
	techniques:	used to optimize	power,
		the power quality	voltage
		problems are solved by this AI	profile, frequency and
		concepts.	harmonic
		Automatically	distortion in
		adjust the	generation,
		parameters to	transmission
		enhancement of	and
		improve the	distribution
		power quality to	networks
		the equipment's,	
		manufactures and	
11	Renewable	customers Spinning reserves	Control the
11	energy system	Spinning reserves capability in the	active and
	chergy system	power generating	reactive
		stations to	power in the
		mitigate the	network.
		power quality	Typical used
		issues. Also to	in distributed
		1	ganaration
		improve the	generation
		reliability in transmission line	and smart grid

I



10. POWER QUALITY PARAMETERS AND MEASUREMENT DEVICES

The term of measurement is to improved performance of power quality in commercial, industrial customers. The Analysis Mitigation of power quality parameters and measurement devices described in table 3. The power quality measurement is best practice to identify suitable application of the specific and standard instrumentation. The power engineer has adequate skills to operate these devices. The time period of dimension is to progressed overall performance of strength firstclass in commercial, commercial customers. The Analysis Mitigation of power quality parameters and dimension devices defined in table 3.

Table 3: Power Quality Parameters and Measurement

Devices

S. No.	Parameters	Measurement of Parameters	Measurement Device			
01	Sag and Swell	Voltage magnitude	DVR, UPS, STATCOM, Fly wheels			
02	Under Voltage	RMS Value	STATCOM, SVC			
	and Over Voltage					
03	Voltage Interruption	Duration	UPS, Emergy Storage systems			
04	Voltage Flicker	Interruptions	DVR and STAC TC OM			
05	Frequency	Power frequency	PQA, TDA			
06	Harmonics	THD	Filter (Shunt , Series, Hybrid , resonance filter)			

DVR: Dynamic Voltage Restorer UPS: Uninterruptable power supply STATCOM: Static compensator PQA: Power quality analyzer TDA: Transient disturbance analyzer

11. Custom Power Devices

Innovative and traditional technology for the mitigation of electricity high satisfactory troubles. These are popular strategies to the mitigation of electricity high satisfactory troubles. One. termed load conditioning, it's far to ensure that the technique device is much less sensitive to disturbances, permitting it to experience via the disturbances. The different is to put in a line conditioning device that suppresses or counteracts disturbances. Commercially to be the had mitigation devices have а tendency to protect towards a

collection of electricity high-satisfactory disturbances.

Mitigation devices range in length and may be set up in any respect voltage ranges of a electricity system (HV, MV and LV). The mitigation device and factor of connection are selected in step with its financial feasibility and the reliability required. Innovative answers using power electronics (figure 4) are frequently carried

out while fast response is critical for suppressing or counteracting the disturbances, at the same time as traditional devices (eg, switched capacitor banks) are properly suitable for regular country voltage

regulation custom power devices may be used, at affordable cost, to provide excessive power quality and advanced electricity service. These custom power devices offer answers to electricity high satisfactory on the medium voltage distribution network level.

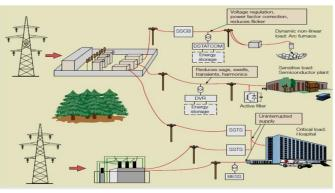


Fig – 4: Custom power devices

Table 4: The power	quality problem	areas and	their possible
	solutions		

Mitigation	Sags	Interruptions	Swells	Transient	Overvoltage	Under	Harmonics	Notches	Voltage
Device	-	-			-	voltage			fluctuation
SA				V					V
BESS	V	V	V	V	V	V			V
DSARATC				V	V	V			V
OM									
DSC						V			V
DVR	V		V	1			V		V
PFCC					V	V			
SMES	V	V	V	V	V	V			V
SETC	V		V		V	V			
SSTS	V	V	V						
SSCB		V							
SVC	V		V		V	V			V
TSC				V	V				
UPS	V	V	V		V	V			
APD (TF)				V			N	V	

APF(TF) = Active power filter or tuned filter BESS = Battery energy storage system

DSTATCOM = Distribution static synchronous compensator

DSC = Distribution series capacitor

DVR = Dynamic voltage resistor

PFCC = Power factor correction capacitor

SA = Surge arrester

SMES = Superconducting magnetic energy storage system

SETC = Static electronics tap changer

SSTS = Solid state transfer switch

SSCB = Solid state circuit breaker

SVC = Static var compensator

TSC = Thyristor switched capacitor

UPS = Uninterruptable power supply

12. Conclusions

Among the different methods to mitigate the voltage sag, the use of FACT devices is the best method. The FACT devices like DVR, D-STATCOM are helpful in overcoming the voltage unbalance problems in power system. DVR is a series connected device and injects voltage to compensate the voltage imbalance. D-STATCOM is a shunt connected device and injects current into the system. These devices are connected to the power network at the point of interest to protect the critical loads. These devices also have other advantages like harmonic reduction, power factor correction. The research can further be extended to; Implementation of digital controllers to control the power electronic switches present in the device. To study the operation of the devices in mitigating other voltage problems that occurs in power system.



REFERENCES

- Bindeshwar Singh, Rajesh Kumar, "A comprehensive survey on enhancement of system performances by using different types of FACTS controllers in power systems with static and realistic load models" Energy Reports Volume 6, November 2020, Pages 55-79, Elsevier Ltd
- 2. IEEE 100, The Authoritative Dictionary of IEEE Standard Terms, seventh edition, 2000, p. 234.
- C. Alvarez, J. Alamar, A. Domijan Jr., A. Montenegro, and Song, "An Investigationtowardnew technologies and issues in power quality," in Proc. 9th Int. Conf Harmon. Qual. Power, vol. 2, 2000, pp. 444-449.
- M. Bollen, "Understanding Power Quality Problems– Voltage Sags and Interruptions", IEEE Press Series on Power Engineering – John Wiley and Sons, Piscataway, USA (2000).
- 5. J. Stones and A. Collinson, "Power quality, " Power Eng. Journal, vol.15, pp.58- 64, April 2001.
- 6. M. H. J. Bollen, "What is power quality?" Electric Power Systems Research, vol.66, pp.5-14, July 2003.
- 7. ArindamGhosh, Gerard Ledwich, "Power Quality Enhancement Using CustomPowerDevices" Kluwer Press, 2002.

BIOGRAPHIES



Atul Kumar Dewangan, Assistant professor in Electrical Engineering Department form Kirodimal Institute of Technology. At present Phd pursing in Electrical Engineering from Shri Rawat Pura Srkar University Raipur Chhattsigarh. Interested area are power system.



Dr. Mithilesh Singh, HOD Electrical Engineering Departments, Shri Rawatpura Sarkar University, Raipur, Chhattsigarh., an experienced senior professional with a demonstrated history of working in the education and skilling domain. Served as resource person for different conferences